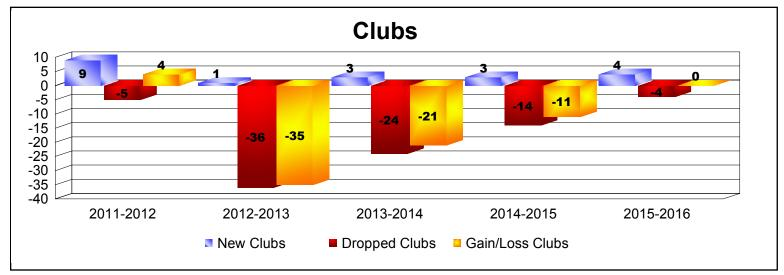
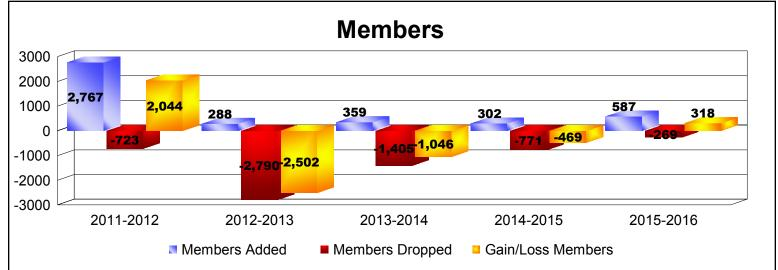
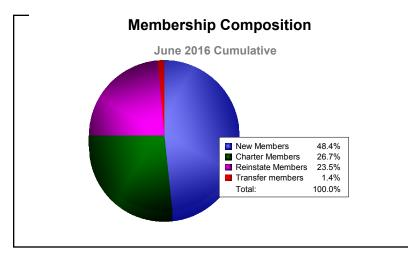
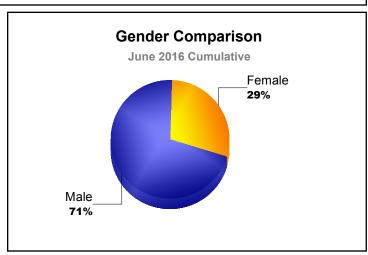
District 321A1 As of June 2016 Cumulative

Year	New Clubs	Dropped Clubs	Gain/ Loss Clubs	New Members	Charter Members	Reinstate Members	Transfer Members	Total Member Added	Total Members Dropped	Gain/ Loss Members
2011-2012	9	-5	4	2242	202	313	10	2767	-723	2044
2012-2013	1	-36	-35	223	20	25	20	288	-2790	-2502
2013-2014	3	-24	-21	178	98	74	9	359	-1405	-1046
2014-2015	3	-14	-11	146	76	65	15	302	-771	-469
2015-2016	4	-4	0	284	157	138	8	587	-269	318
Average	4	-17	-13	615	111	123	12	861	-1192	-331









MBR0065 Page 1 of 1 9/15/2016 10:43:23AM